

0.4

0

JULY

AUG

SEPT

OCT

NOV

DEC

JAN

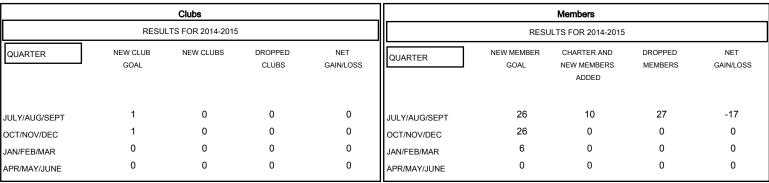
FEB

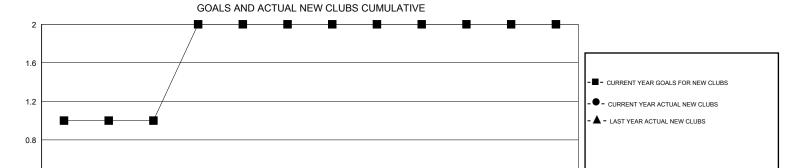
MONTHLY MEMBERSHIP PROGRESS REPORT

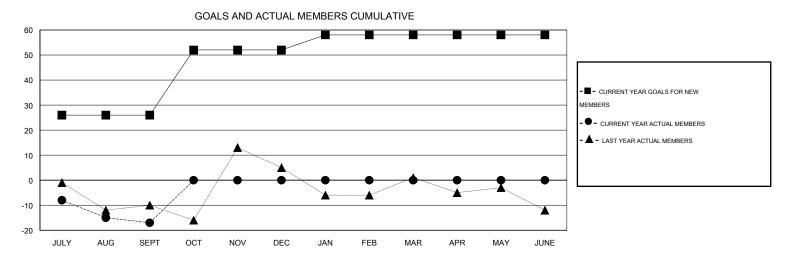
District 28 T

Results as of: 9/30/2014









MAR

APR

JUNE

MAY

DROPPED CLUBS: 0		6 CLUBS OF 31 ADDED 1 OR MORE NEW MEMBERS	GENDER DISTRIBUTION MALE 509 (67.51%)		
DROPPED MEMBERS			FEMALE	245 (32.49%)	
DECEASED	2	CLICK HERE FOR HEALTH ASSESSMENT DATA	FAMILY UNIT MEMBERS		278
CLUB CANCELLED	0		· · · · · · · · · · · · · · · · · · ·		136
OTHER	25				
TOTAL	27		NON-HEAD OF HOUSEHO	LD	142